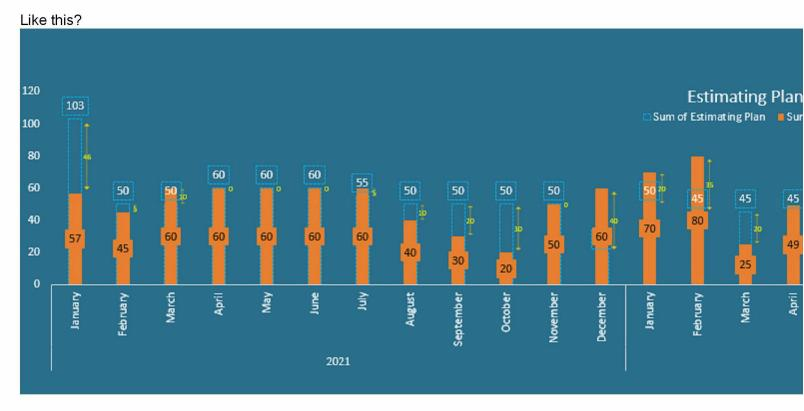
3/3/2021 4:29:15 PM
RE: Estimating Plan to Actual Graph 2021 System Hardening Weekly Summary (January Benchmark 3 year model).xlsm

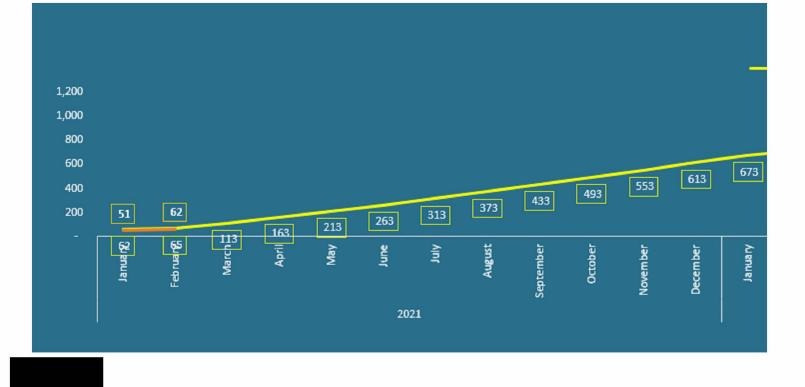
Hey

Sorry must be that time of day when my brain activity becomes as fast as a molasses but could you elaborate?

Were you referring to the graph we cobbled up during our 3 year model creations efforts? I've attached the most recent update to the model for reference. (Not completed!)




Or the cumulative view?



Fron Sent: Wednesday. March 03. 2021 3:47 PM To Co

Subject: Estimating Plan to Actual Graph

Could you please send lvy and I a copy of the file that contains last years plan to actual graph for estimating? I wanted to be able to look at how we gathered and presented the data.



Pacific Gas and Electric Company