From: To:

CC:

Sent: 11/22/2020 7:50:53 PM

Subject: RE: Risk Buydown Curve for Fires

Attachments: Fires by CPZ.pptx; System Hardening Risk Buydown Curve.xlsx

******CAUTION: This email was sent from an EXTERNAL source. Think before clicking links or opening attachments.*****

Please see the risk buydown curve for these fires. Using the system hardening prioritization, Camp fire was identified as a high risk circuit. Other fires are distributed across the system. Happy to take this a step further if there is additional direction we need from this.

Thanks,

KPMG <u>LLP | Manager, S</u>trategy

Mobile:

From:

Sent: Sunday November 22 2020 8:27 PM

To:

Cc:

Subject: [EXTERNAL] RE: Risk Buydown Curve for Fires

Attached are the circuit segments (column F) and PZ_index (Column G) for each of the historical destructive fires. I think we should be careful with lightning complex fires as the lat/long are curious. For example the Santa Cruz lightning complex lat/long is on a circuit along the beach at Point Moretti.

Please place these on the 2018 and 2021 SH curve and let's discuss.

Thanks,

-rom

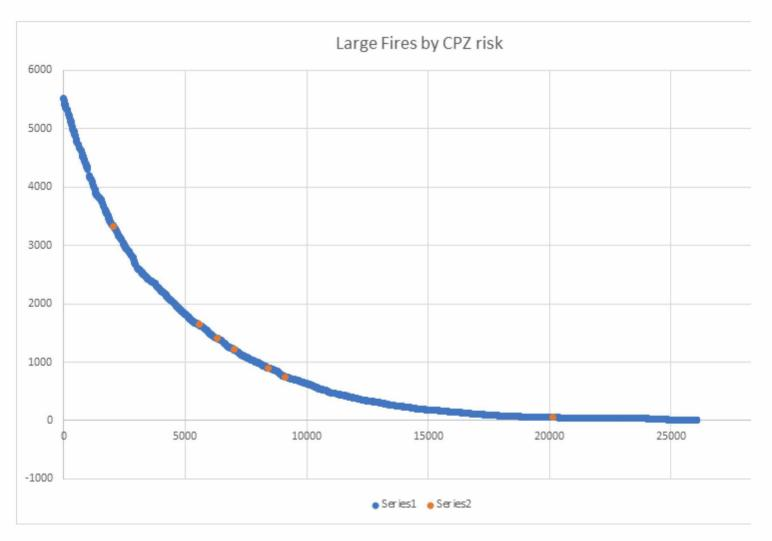
Sent: Sunday, November 22, 2020 12:06 PM

To:

Cc:

Subject: RE: Risk Buydown Curve for Fires

******CAUTION: This email was sent from an EXTERNAL source. Think before clicking links or opening attachments.*****



Here is an initial view of the firs by CPZ.

I'm getting the details for each of these, and will have backups ready for this on each ignitions. Since the ignitions were relatively low on the curve, I wanted to make sure that this was put in front of you early.

Thank you

KPMG LLP | Manager, Strategy

Mobile:

From:

Sent: Sunday, November 22, 2020 2:33 PM

To:

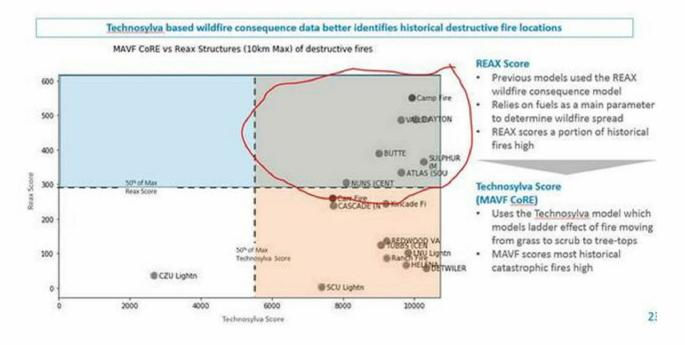
Subject: [EXTERNAL] FW: Risk Buydown Curve for Fires

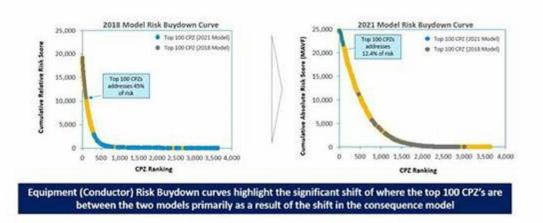
Importance: High

I need this for Monday.

The question we are trying to answer. Also trying to head this off with the Wildfire Safety Division that is likely to have the same question. Can we talk briefly today.

Why does the REAX Consequence capture "50%" of the Fires, but the Risk Buydown curve for 2021 model flips all





| PG&E | Electric Operations – Business Operations | 245 Market St # 1344 | San Francisco, Ca. 94105 | (C)

There is no such thing as a small act of kindness; every act creates a ripple with no logical end.

From:

Sent: Sunday, November 22, 2020 10:57 AM

To:

Subject: FW: Risk Buydown Curve for Fires

******CAUTION: This email was sent from an EXTERNAL source. Think before clicking links or opening attachments.*****

FYI, this is what I am working from.

KPMG LLP | Manager, Strategy Mobile From:

Sent: Friday, November 20, 2020 5:59 PM

To:

Subject: [EXTERNAL] Re: Risk Buydown Curve for Fires

I created the csv with PZ_idx as a column. Note not all fires have the protection zone index you can try with Arc Gis.

From:

Date: Friday November 20, 2020 at 2:04 PM

To:

Subject: RE: Risk Buydown Curve for Fires

******CAUTION: This email was sent from an EXTERNAL source. Think before clicking links or opening attachments.*****

I've done something similar to this in the past if you have Arc GIS. You can run a find nearest for each ignition point against the poles dataset (so long as poles are associated to CPZs). If you set the parameters to find multiple, you can incorporate several different CPZs which may give us a better view.

Thanks

KPMG LLP | Manager, Strategy

Mobile

From:

Sent: Friday, November 20, 2020 4:56 PM

To:

Subject: [EXTERNAL] RE: Risk Buydown Curve for Fires

Thank you, do you have any ideas on connecting lat/long to circuit segments?

From:

Sent: Friday, November 20, 2020 1:52 PM

To:

Subject: Re: Risk Buydown Curve for Fires

I don't have CPZ id's mapped. This takes couple of hours to complete. I will send it by end of the day

From:

Date: Friday, November 20, 2020 at 12:47 PM

To:

Subject: RE: Risk Buydown Curve for Fires

This the request behind my voice message and Teams message. Please respond with the lat/long and circuit segments for each of the historical destructive fires in the REAX vs TS chart.

Thanks,

From:

Sent: Friday, November 20, 2020 12:41 PM

To:

Subject: Risk Buydown Curve for Fires

*****CAUTION: This email was sent from an EXTERNAL source. Think before clicking links or opening attachments.****

Н

has asked me to help put together a slide outlining where the fires fall on the risk buydown curve. Do you have these fires mapped to CPZs? If not, do you have the list of CPZs that fall into the 10km squares surrounding the ignition points?

<u>Thanks</u>

KPMG LLP | Manager, Strategy Mobile:

The information in this email is confidential and may be legally privileged. It is intended solely for the addressee. Access to this email by anyone else is unauthorized. If you are not the intended recipient, any disclosure, copying, distribution or any action taken or omitted to be taken in reliance on it, is prohibited and may be unlawful. When addressed to our clients any opinions or advice contained in this email are subject to the terms and conditions expressed in the governing KPMG client engagement letter.

CAUTION: This email originated from outside KPMG. Do not click links, open attachments or forward unless you recognize the sender, the sender's email domain and you know the content is safe. Forward suspicious emails as an attachment to US-KPMG SPAM Collection Mailbox (spam@KPMG.com).

The information in this email is confidential and may be legally privileged. It is intended solely for the addressee. Access to this email by anyone else is unauthorized. If you are not the intended recipient, any disclosure, copying, distribution or any action taken or omitted to be taken in reliance on it, is prohibited and may be unlawful. When addressed to our clients any opinions or advice contained in this email are subject to the terms and conditions expressed in the governing KPMG client engagement letter.

The information in this email is confidential and may be legally privileged. It is intended solely for the addressee. Access to this email by anyone else is unauthorized. If you are not the intended recipient, any disclosure, copying,

distribution or any action taken or omitted to be taken in reliance on it, is prohibited and may be unlawful. When addressed to our clients any opinions or advice contained in this email are subject to the terms and conditions expressed in the governing KPMG client engagement letter.

The information in this email is confidential and may be legally privileged. It is intended solely for the addressee. Access to this email by anyone else is unauthorized. If you are not the intended recipient, any disclosure, copying, distribution or any action taken or omitted to be taken in reliance on it, is prohibited and may be unlawful. When addressed to our clients any opinions or advice contained in this email are subject to the terms and conditions expressed in the governing KPMG client engagement letter.

The information in this email is confidential and may be legally privileged. It is intended solely for the addressee. Access to this email by anyone else is unauthorized. If you are not the intended recipient, any disclosure, copying, distribution or any action taken or omitted to be taken in reliance on it, is prohibited and may be unlawful. When addressed to our clients any opinions or advice contained in this email are subject to the terms and conditions expressed in the governing KPMG client engagement letter.
